



Mediterranean B | FMD13

Cedar Key II Artisan Series



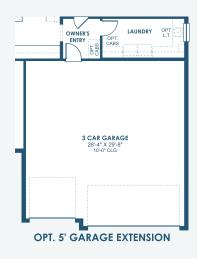




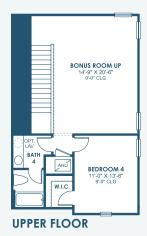
BONUS ROOM DOWN

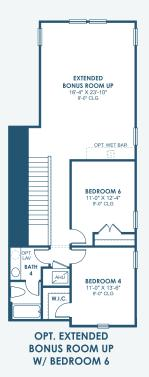














FRONT WINDOWS, ENTRY/PORCHES AND ROOM DIMENSIONS MAY VARY PER ELEVATION FERENCE MASTER PLAN SETS FOR ACTUAL SQUARE FOOTAGE TOTALS AND ENTRY LAYOUTS*